# Jesus is Tempted (Matthew 4:1-11) Sunday School Lesson

ministry-to-children.com/jesus-is-tempted-lesson

Beth Steward April 28,

2016

Title: Jesus is Tempted

Scripture: Matthew 4:1-11

Target Age Group: 3<sup>rd</sup>-5<sup>th</sup> grade

Main Point: Jesus faced <u>temptation</u> but did not sin

**Supplies:** Bibles, paper, pencils, Play-Doh

Related: See more lessons and resources based on Matthew 4:1-11

# **Lesson Opening**

- **Ask:** What is temptation? (*The desire to do something, generally something we can't or shouldn't do*)
- **Ask:** What are some things that kids are tempted by? (*Write answers on the board.*)
- Teacher, share something that you are tempted by. Help kids to understand that temptation isn't something we grow out of once we reach adulthood, but we must constantly rely on God to help us overcome temptation.
- **Ask:** When you are tempted by something, how do you deal with the temptation?
- Say: Today's we'll learn that Jesus faced temptation but did not sin.

## **Tell the Story**

**Ask:** What does it mean to be tempted by something? What are some things that are tempting?

**Say:** Temptation all by itself isn't sinful. It's what we do when we're tempted that matters. Sometimes it's really hard to walk away from something we want (even if it's something we shouldn't have.) But when we give in to temptation that leads us into sin.

**Ask:** Did you know that Jesus was tempted? He was! **Jesus faced temptation but did not sin.** 

Ask: Who remembers what the four gospels are? (Matthew, Mark, Luke, and John.)

**Say:** Today's story comes from the book of Matthew, the first book in the New Testament. Last week we heard how John the Baptist baptized Jesus in the Jordan River. We learned that The Holy Spirit descended on Jesus in the form of a dove, and God spoke from heaven saying, "This is my Son, whom I love; with Him I am well pleased."

**Tell the Story:** Immediately after all this happened, God sent Jesus into the wilderness where he fasted for 40 days.

**Ask:** Does anyone know what it means to fast? (*To go without food for a given amount of time in order to spend time praying and thinking about God.*)

**Ask:** At the end of those 40 days how do you think Jesus felt?

**Tell the Story:** Jesus was hungry! Suddenly Satan appeared to Jesus and tried to tempt him. He said, "If you are the Son of God, tell these stones to become bread."

**Ask:** Do you think Jesus was tempted to do that? If you were in Jesus' place what would you have done? Let's read from God's Word to find out what Jesus did.

**Read Matthew 4:4** "Jesus answered, 'It is written: Man does not live on bread alone, but on every word that comes from the mouth of God.""

**Say:** Instead of giving into the temptation to turn the stones into bread, Jesus remembered what God's Word says. Way back in the Old Testament book of Deuteronomy we can read about how the Israelites were wandering in the desert and they were really concerned about what they were going to eat. In fact they cared more about food than their God who provided it! In reality, we need God more than we need anything else in the world because it's God Himself who sustains us. That's what Jesus remembered when Satan tempted Him, and knowing this truth allowed Jesus to resist temptation. **Jesus faced temptation but did not sin.** 

**Tell the Story:** Satan wasn't finished with Jesus! Next he took Jesus to Jerusalem and had him stand at the very top of the temple. Satan said that if Jesus was truly the Son of God he could jump from the top of the temple and wouldn't be hurt. "God will take care of you." Satan told him. "It even says in God's Word that God will send angels to take care of you. They will lift up your hands and you won't even hit your foot on a stone."

**Say:** Woah, now Satan was using scripture too! He was quoting from the Old Testament book of Psalms and tried to tempt Jesus to test God's protection. After all if Jesus was the Son of God, wouldn't God save him?

**Read Matthew 4:7** "Jesus answered him, 'It is also written: 'Do not put the Lord your God to the test.""

**Tell the Story:** You would think by this time Satan would just give up, but he still wasn't finished trying to get Jesus to sin. This time Satan took Jesus up to a high mountain and showed him all the kingdoms of the world. "Look at all this!" Satan said. "All of this will be yours if you would only bow down and worship me!"

**Read Matthew 4:10** "Jesus said to him, 'Away from me, Satan! For it is written, 'Worship the Lord your God and serve him only."

**Tell the Story:** For a third time Jesus quoted scripture to Satan, reminding him of the truth of God's Word. **Jesus faced temptation but did not sin.** 

**Say:** Did you know that this was not the only time that Jesus was tempted? Three years later Jesus was on the cross. People passed by him and shouted up to him, "Save yourself! If you are really the Son of God, you could come down from that cross!" Jesus certainly could have saved himself because He truly was (and is) God. Jesus didn't deserve to die on the cross because He was absolutely perfect. **Jesus faced temptation but did not sin.** 

**Ask:** Have you ever faced temptation?

**Say:** God knows that we will be tempted by many things in our lives, and He has given us a powerful weapon to help us fight against it. Does anyone know what it is? (*The Bible*) God's Word reminds us of what is true, even when Satan tries to tempt us to forget it.

**Say:** God reminds us in the book of Hebrews why it's important that **Jesus faced temptation but did not sin.** Let's read and find out.

**Read Hebrews 4:15** "We do not have a high priest who is unable to sympathize with our weaknesses, but we have one who has been tempted in every way, just as we are—yet was without sin. Let us then approach the throne of grace with confidence, so that we may receive mercy and find grace to help us in our time of need."

**Say:** Jesus is our high priest! He knows what it's like to be tempted. He's been in our shoes, and there's nothing that we experience that Jesus hasn't endured himself. There's a big difference though. When we're tempted, we often sin. **Jesus faced temptation but did not sin.** Jesus did what is completely impossible for us! And because Jesus died on the cross and was raised from the dead, we have a promise that whoever puts their faith in Christ will be shown grace. Because of Jesus' perfect life we can come before the throne of God! Let's pray and thank God for this amazing gift.

**Pray** Dear God thank you for Your Word and what a powerful weapon it is as we fight against temptation. Thank you for showing us how Jesus faced temptation but did not sin. We praise you for your amazing grace in our lives and for loving us so much that you would send your only Son to die for our sins. Amen.

# **Review Questions**

- What was the main point from our lesson? (Jesus faced temptation but did not sin.)
- Where was Jesus when he was tempted? (The wilderness)
- What did Jesus do for 40 days and 40 nights? (Fast)
- What 3 ways did Satan tempt Jesus? (Alleviate hunger, test God's protection, power)
- What is something you learned about Jesus from this story?

# **Learning Activity 1: Alternate Ending**

Supplies: Bibles, Paper, pencils


- **Say:** We learned about the time that Jesus was tempted by Satan in the wilderness. But remember, there was another time that Jesus was tempted.
- Pass out Bibles and have the kids look up Matthew 27:39-40
- **Ask:** How was Jesus tempted?
- **Say:** I want you to imagine that things in this story turned out differently. Imagine that Jesus had listened to all those people passing by as he hung on the cross. Imagine that He had used His power to save himself and come down from the cross. What would that mean for us?
- Pass out the paper and pencils to each kid. Have them write about (or draw a picture) of how things would have turned out if Jesus hadn't died for our sins.

## **Learning Activity 2: Playdoh Scene**

Supplies: Play-doh


Let the kids work in small groups and pass out the Play-Doh to each group. Let them choose a scene from the story to create with the Play-Doh

You've already voted this article with 5.0



w

3-Orange



Carlos Bautista | http://ministry-to-children.com

Name:		
1 1aiiiC	 	_

# JESUS' TEMPTATION TO SIN ACTIVITY PAGE

# **BRAINSTORM...**

What does the word temptation mean? (You may look it up in a dictionary, but use your own words.)

Write down	five	things	that	can	be a	temptation:
1.						

- -
- 2.
- 3.
- 4.

5.

From your list, circle the temptation that's hardest for you. What can you do to battle your hardest temptation?

# **BIBLE STUDY**

The following verses comfort us and/or tell us how we can beat temptation. Look up each verse and write out the words:

- 1. <u>1 Corinthians 10:13</u> –
- 2. Matthew 26:41 -
- 3. <u>Hebrews 4:15</u> –

Which of these verses give you the most comfort in dealing with temptation?

Challenge yourself and see if you can memorize that verse this week!

# Craft Ideas on the Temptation of Christ

Faith Focus First...and Always! Positive Reminders to Dwell on Craft Ideas for the Temptation of Christ

Young children might not easily understand the concept of temptation...they don't always have the same temptations as adults, but certainly still sometimes fall sway to doing what they shouldn't. The focus, then, is to communicate to kids how important it is to focus on positive things. These crafts aim to do just that. One is a "target practice" dart game, meant to distract young minds from negative elements and re-direct attention to things of God. The other craft is a simple vehicle for holding and keeping Bible verses, to remember that God's Word is the true "bread" of our lives.

#### More Help for Teaching on the Temptation of Christ

- Jesus is Tempted (Matthew 4:1-11) Sunday School Lesson
- Lesson: Jesus Battles The Devil and Temptation (Matthew 4:1-11)
- Jesus is Tempted Preschool Bible Lesson Ministry-To-Children
- Children's Sermon on the Temptation of Jesus

### Bible Verses or Craft Captions to Consider...

But (Jesus) answered, "It is written,

"'Man shall not live by bread alone, but by every word that comes from the mouth of God.'" -Matthew 4:4

Jesus said to them, "I am the bread of life; whoever comes to me shall not hunger, and whoever believes in me shall never thirst. -John 6:35

Finally, brothers, whatever is true, whatever is honorable, whatever is just, whatever is pure, whatever is lovely, whatever is commendable, if there is any excellence, if there is anything worthy of praise, think about these things.

"Not by Bread Alone"

"Loaf of Love... verses to encourage"

"Fight Temptation with a positive target!"



Copyright © Ministry-To-Children.com – Permission granted for any non-profit use. Written by Kristin Schmidt. Illustrations from ChristianClipArts.com Scripture quotes from the Holy Bible, New International Version®, NIV® Copyright ©1973, 1978, 1984, 2011 by Biblica, Inc.®

# Craft one: "Temptation Target"

#### You will need:

- Scissors
- Construction paper
- Paper plates
- Markers or decorating materials
- Glue and/or tape
- Popsicle sticks



#### Procedure:

- 1. Decorate the paper plate to look like a target. Draw several circles, one inside the other.
- 2. In each circle, write positive things to occupy time and attention. Decorate with color or stickers as desired.
- 3. Glue a popsicle stick cross in the "bullseye" section, to remind students to keep Christ first and foremost.



- 4. If you would like to hang the craft, attach a string or pipe cleaner to the back side.
- 5. Using construction paper, write down things that might be tricky or tempting. Crumple the paper and use as "ammunition" to throw at the target. Plan on doing one of the positive options that the target offers, according to where the "dart" hits!



# Craft Two: "Scripture Slices"

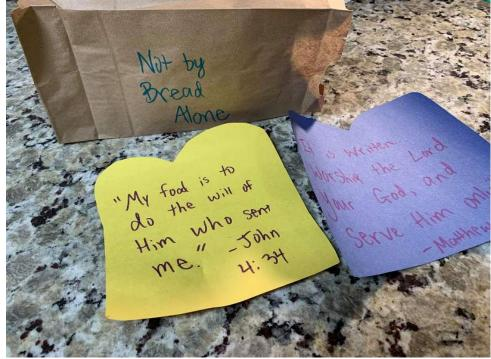
#### You will need:

- Paper bags
- Scissors
- Construction paper or cardstock
- Glue and/or tape
- Decorative materials (markers, crayons, stickers)



#### Procedure:

- 1. Decorate the paper bag to make a "loaf" reminiscent of a bread loaf. Add a caption (written or printed) and additional décor as desired.
- 2. Cut the construction paper or cardstock to look like slices of bread.
- 3. Write or cut and paste Bible verses on each "slice" of paper.
- 4. Carefully place the
- verse "slices" inside the loaf bag. 5. Partially seal the bag, but allow it to be opened for browsing and reading verses.





Copyright © Ministry-To-Children.com – Permission granted for any non-profit use. Written by Kristin Schmidt . Illustrations from ChristianClipArts.com Scripture quotes from the Holy Bible, New International Version®, NIV® Copyright ©1973, 1978, 1984, 2011 by Biblica, Inc.® We hope you enjoy this resource. Everything from Ministry-To-Chidren.com is 100% free to copy & use in ministry. I'm Tony Kummer - I started this website in 2007, but God is using it

beyond my imagination. The mission is simple.



# Help you tell kids about Jesus!

Our team is honored that you choose our material. Thank you for ... serving where God has placed you - telling children about Jesus – and

allowing us to be a part of your mission.

We depend on <u>reader donations</u> to keep the website growing! If this material was a blessing to you, please pray about become a supporter of our work.

If you are not inclined to give, please consider the following:

- 1. Comment on the website to encourage our authors.
- 2. Link to us from your blog or church website.
- 3. Share our posts on Pinterest or Facebook.
- 4. Tell a friend to google "Ministry to Children."
- 5. Add me (and our team) to your personal prayer list.

Our website now has over 4,000 free resources for your children's ministry. Each month we're adding even more! Here are a few popular sections:

Over 400 Printable Bible Coloring Pages -- ministry-to-children.com/bible-coloring-pages/

Over 800 Bible Lessons and Complete Sunday School Curriculum

ministry-to-children.com/lessons/ -- ministry-to-children.com/sunday-school-lessons/

New Children's Sermons Object Lessons -- ministry-to-children.com/more-free-kids-sermons/

Sunday School Games, Bible Crafts, and Worship Songs for Kids

ministry-to-children.com/music/--- ministry-to-children.com/kids-sunday-school-games/

ministry-to-children.com/sunday-school-crafts/

Don't miss our new sister site <u>Sunday School Works!</u> -- <u>https://sundayschool.works/</u>

