"Crafts: Jesus is Coming!" Sunday School Craft Ideas on Mark 13:24-37 about the Second Coming of Jesus

Have Hope! Jesus is Coming! Craft Ideas for the Advent of the Second Coming

The crafts for this lesson are based on messages in the Gospel of Mark, where Jesus foretold descriptions of the



end of the age. Our focus is on the hope found within those words. We know that God's word remains, even if everything else seems to crumble around us. We also recognize that Jesus will come again, and we can await that future day with longing and joyful hope. In these crafts, a wide-eyed rooster puppet (or decoration) reflects on the verse admonition to "stay awake". A calendar provides reminders to focus on positive blessings. And a special bookmark serves to recall the importance that God's Word will remain, whatever else (even stars) may fall.

Bible Verses or Craft Captions to Consider...

- Heaven and earth will pass away, but my words will not pass away. -Mark 13:31
- *"But concerning that day or that hour, no one knows, not even the angels in heaven, nor the Son, but only the Father.* ³³ Be on guard, keep awake. For you do not know when the time will come. -Mark 13:32-33
- Stay Awake! Jesus is Coming!
- Heaven and Earth Pass Away...God's Word Remains!
- All Things Change...God Stays the Same.
- The Word of the Lord Endures Forever.
- Look for God's Blessings...One Day at a Time!

Bible Passage: Mark 13:24-37

- You can watch a teaching demonstration of this <u>children's sermon</u> on our <u>YouTube</u>
- Don't miss the <u>Bible craft ideas</u> for this same passage
- We post new <u>sermons for kids</u> every week with video demonstrations to help you prepare or to send to your church families



Craft one: "Stay Awake Rooster"

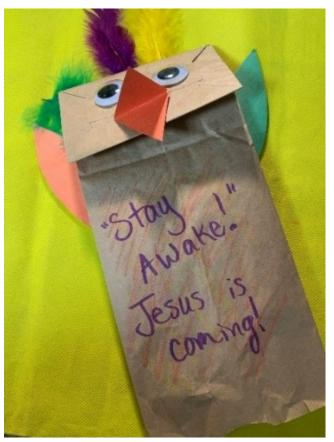
You will need:

- Construction paper or card stock
- Markers, stickers, or other decorating materials
- Glue and/or Tape
- Scissors
- Feathers
- Paper bag, cup, or plate
- Google eyes (optional)

Procedure:

- 1. Decorate your bag, plate, or cup with crayon, marker, and verse captions.
- 2. Add paper/decorative or drawn elements: eyes, beak, etc. Make sure eyes are quite large.
- 3. Attach feathers (paper or craft feathers). Use as a puppet, magnet, or decoration and remember to "stay awake" in preparation for Jesus!







Craft Two: "Blessings Calendar"


You will need:

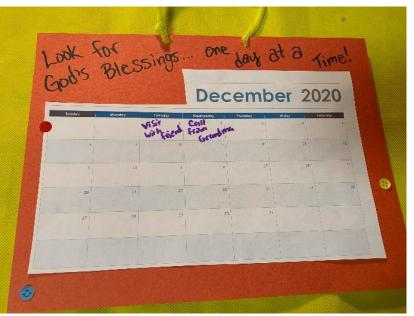
- Decorations (stickers, pipe cleaners, etc.)
- Paper (construction)
- Printed or drawn calendars
- Markers or crayons
- Glue and/or tape
- Hole punch (optional)
- Scissors

Procedure:

 Decorate your calendar (pre-printed or drawn) with stickers, colors, and captions.
As days go by, add a blessing or item of thanks for each calendar square.

 Glue calendar onto construction paper.
Decorate with extra colors or verse captions. Add a pipe cleaner or ribbon to hang, if desired.







Craft Three: "Enduring Word Star Bookmark"

You will need:

- Hole punch
- Paper (construction) (optional)
- Scissors
- Glue or tape
- Decorative supplies (stickers, glitter, etc.)
- Crayons or markers
- String or ribbon (if desired to hang)

Procedure:

1. Trace a star shape onto paper or cardstock.

2. Cut out so that the tracing lines are hidden.

3. Decorate the star with extra stickers, captions and verses.

4. Add a pipe cleaner or ribbon if desired. Optional: laminate for sturdiness.

5. Use as a decoration or a Bible bookmark!









This lesson was prepared by <u>Kristin Schmidt</u>, who serves at the Epiphany Lutheran Church in Castle Rock, CO.

She has shared her teaching gifts through *Ministry-To-Children* since 2014 and now serves as our lead curriculum writer.

Kristin has a professional background in elementary and preschool education. A graduate of Biola University, she holds a Master of Education and will receive the Master of Theology degree from Concordia University, Irvine, California, in May

2020. Kristin grew up in southern California and lived the past 10 years in Georgia. She is a longdistance runner and voracious reader.

- Over 400 Printable <u>Bible Coloring Pages</u>
- Over 800 Bible Lessons and Complete Sunday School Curriculum
- New Children's Sermons Object Lessons every week
- Our sister website called <u>Sunday School Works!</u>

If your church buys resources, please consider using <u>The Sunday School Store</u>. Church budgets are tight. That's why our digital curriculum is half the cost of printed material. Even when finances are limited, your teaching can make an eternal difference.



Thankful Still (even in 2020) 4-Week Sunday School Curriculum \$45



"Faith Over Fear" 5 Lesson Unit for Back-To-School from Hebrews 11 \$55



More FAITH Less FEAR: 4-Week Children's Ministry Curriculum (Unit 2 of Faith over Fear) \$45



The BIBLE Unit 2: Nehemiah to Micah (13 Week Curriculum) from \$97 \$125



"The Fruit of the Spirit" 9 Unit Curriculum for Kids \$57 \$90



The Ultimate Toddler Bundle: Everything you need to teach age 1-3 about God



"The Walk" 4 Week Study on Following Jesus \$29 \$45



The BIBLE Unit 1: Genesis to Ezra (13 Week Curriculum) from \$97 \$125

