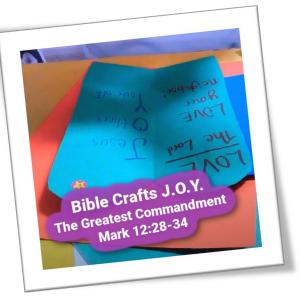
The Greatest Commandment

Bible Craft Ideas from Mark 12:28-34

All of the most important guiding rules in our Christian life come back to the basics: we are called to love God with all of our heart, soul, mind, and strength. We are to love one another. These crafts remind children of those beautiful foundational principles. A bookmark reflects the "best



commandments" and the "JOY" acronym ("Jesus, Others, Yourself"). A hanging wind sock illustrates how we love God with all of our being.

Don't miss our complete <u>Sunday School lesson on the Greatest Commandment</u> for more ideas.

Bible Verses or Captions to Consider... (Mark 12:28-34)

Jesus replied: "'Love the Lord your God with all your heart and with all your soul and with all your mind.'38 This is the first and greatest commandment. 39 And the second is like it: 'Love your neighbor as yourself.' 40 All the Law and the Prophets hang on these two commandments." -Matthew 22:37-40

"The most important one (commandment)," answered Jesus, "is this: 'Hear, O Israel: The Lord our God, the Lord is one. 30 Love the Lord your God with all your heart and with all your soul and with all your mind and with all your strength.' 31 The second is this: 'Love your neighbor as yourself.' There is no commandment greater than these."

-Mark 12:29-31

Love the Lord your God with all your heart and with all your soul and with all your strength. -Deuteronomy 6:5

Love the Lord your God with

Love the Lord...Love your Neighbor!

What is the Greatest Commandment?


Craft one: "The Great Commandment Bookmark"

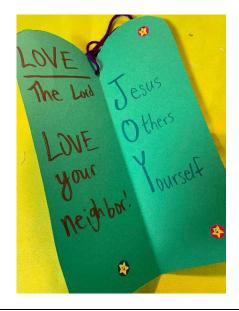
You will need:

- Stickers or decorations
- Scissors
- String or ribbon
- Markers and/or crayons
- Construction paper or cardstock

Procedure:

- 1. Cut a large piece of paper or cardstock into a shape similar to tablets (commandments).
- 2. On the outside of the paper, write a reminder of the law/commandments.
- 3. Inside the paper, add the "JOY" acronym and a note on the meaning of the verses and importance of following Christ first.
- 4. Add extra decorations or verses as desired.
- 5. Attach a hanger or magnet for display or bookmarking purposes, if desired.





Copyright © <u>Ministry-To-Children.com</u> – Permission granted for any non-profit use. Written by <u>Kristin Schmidt</u> . Scripture from ESV® Text Edition: 2016. Copyright © 2001 by Crossway Bibles



Craft Two: "On This Hangs the Law Windsock"

You will need:

- Streamers/crepe paper
- Markers/crayons
- Cardstock/paper
- Glue or tape
- Stapler
- Scissors
- Additional decorations (glitter, sequins, etc.)
- Captions/verses
- Yarn/ribbon
- Hole punch

Procedure:

 Decorate the "windsock" main component by cutting a long strip (or stapled strips) of paper and adding verses and captions.
Cut various pieces of paper or cardstock into shapes similar to "heart", "Mind", or "soul".

3. Add extra decorations to all pieces and verses as desired.

4. Staple the main portion together. Attach other pieces with crepe paper/streamer or ribbon and staples. If desired, add yarn or ribbon to hang.





<table-of-contents> Ministry-To-Children

Thank you for downloading these free materials. Our team is grateful for your trust and pray that God will bless your ministry.

This resource was prepared by <u>Kristin Schmidt</u> (pictured right). She serves at the Epiphany Lutheran Church in Castle Rock, CO. She has shared her teaching gifts through *Ministry-To-Children* since 2014 and now serves as our lead curriculum writer.



Every week she writes new Sunday School lessons, Bible crafts, and children's sermons.

Kristin has a professional background in elementary and pre-school education. A graduate of Biola University, she holds a Master of Education and will receive the Master of Theology degree from Concordia University, Irvine, California, in May 2020. Kristin grew up in southern California and lived the past 10 years in Georgia. She is a long-distance runner and voracious reader.

My name is Tony Kummer (pictured below). I started Ministry-To-Chidlren.com in 2007 as a free resource for anyone sharing Jesus with kids. It is my personal honor to share these resources with churches around the world.



<u>Reader donations</u> and your support at <u>The Sunday School Store</u> fund these free materials. Please keep us in mind when you are choosing your next children's ministry curriculum.

If you enjoy our material, be sure to <u>sign-up for my free email newsletter</u> called "Sunday School Works!" Every Tuesday, I send the latest new lessons, crafts, and coloring pages in print-friendly format to make your lesson planning easy.

May God continue to bless your ministry!

Jony Kummer

Copyright © <u>Ministry-To-Children.com</u> – Permission granted for any non-profit use. Written by <u>Kristin Schmidt</u> . Scripture from ESV® Text Edition: 2016. Copyright © 2001 by Crossway Bibles